

Church Salary & Sabbatical Report

One of the hardest things for church leadership to determine is compensation: what to pay various staff members.

From your pastor and youth pastor to your marketing and communications staff, what should their salaries be? Churches must find the right balance between stewarding offerings and taking care of their staff.

Plus, paying staff fairly is vital to keeping outstanding talent for the long haul.

If you don't have a clue where to start or you're re-evaluating your church compensation, learn more with our Salary & Sabbatical Report.

To compile this report, we surveyed over 2,500 full-time church staff on:

SALARY COMPENSATION
SABBATICALS
MEDICAL & DENTAL
VACATION
HOUSING ALLOWANCE*

^{*}Since many pastors receive a housing allowance in addition to their salaries, we used total income (salary + housing allowance) to create the salary ranges for church roles and size. (Note: Salary ranges are based on a 95% confidence interval of the true population mean income for each church role and size.)

We also captured information on church size because that significantly impacts levels of compensation. We grouped the data by:



SMALL CHURCH

1-199 weekly attendance



MEDIUM CHURCH

200-999 weekly attendance



LARGE CHURCH

1000+ weekly attendance

We hope this report provides useful insights and acts as a template while you make critical compensation decisions for your church team!

- 5 **Executive Pastor**
- 7 Senior Pastor
- 9 **Lead Pastor**
- 11 Campus Pastor
- 13 Associate Pastor
- 15 Children's Pastor & Director
- 17 Small Group Pastors
- 19 Worship
- 21 Youth Pastor
- 23 Administrative Assistant
- 25 Finance Director
- 27 Marketing/Communications
- 29 Church Salaries by Role and Gender
- 31 Sabbatical Report

EXECUTIVE PASTOR

TOTAL INCOME

(SALARY + HOUSING ALLOWANCE)



SMALL CHURCH

\$46,133 - \$62,822



CHURCH

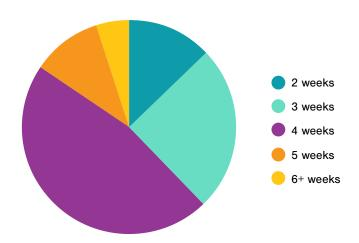
\$73,593 - \$83,945



\$90,511 - \$112,775

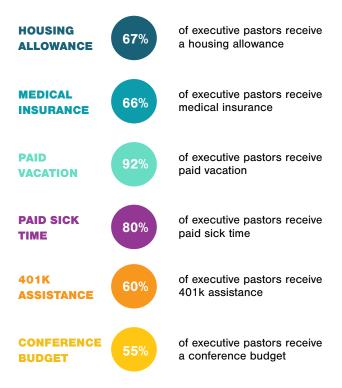
The salary ranges are based on a 95% confidence interval with the following parameters: Small Church: mean = \$54,478, SE = \$8,344, n = 33 Medium Church: mean = \$78,769, SE = \$5,176, n = 90 Large Church: mean = \$101,643 SE = \$11,132, n = 48

WEEKS OF PAID VACATION FOR EXECUTIVE PASTORS PER YEAR

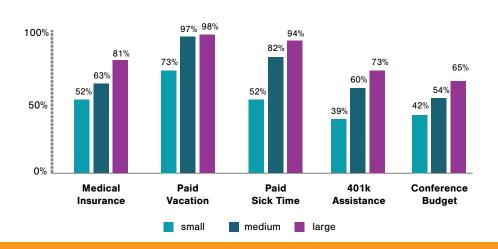




EXECUTIVE PASTOR EMPLOYMENT BENEFITS



EXECUTIVE PASTOR EMPLOYMENT BENEFITS BY CHURCH SIZE



SENIOR PASTOR

TOTAL INCOME

(SALARY + HOUSING ALLOWANCE)



SMALL CHURCH

\$60,497 - \$65,263



MEDIUM CHURCH

\$89,521 - \$99,769

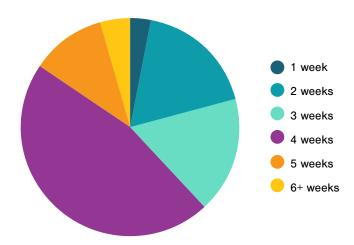


LARGE CHURCH

\$117,350 - \$164,182

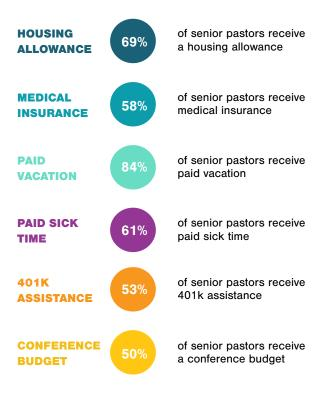
The salary ranges are based on a 95% confidence interval with the following parameters: Small Church: mean = \$62,880, SE = \$2,383, n = 829 Medium Church: mean = \$94,645, SE = \$5,123, n = 314 Large Church: mean = \$140,766 SE = \$23,416, n = 38

WEEKS OF PAID VACATION FOR SENIOR PASTORS PER YEAR

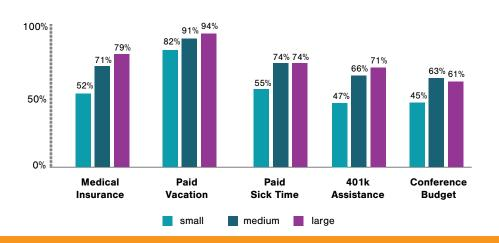


62% of senior pastors receive 4+ weeks of vacation per year

SENIOR PASTOR EMPLOYMENT BENEFITS



SENIOR PASTOR EMPLOYMENT BENEFITS BY CHURCH SIZE



LEAD PASTOR

TOTAL INCOME

(SALARY + HOUSING ALLOWANCE)



SMALL CHURCH

\$60,325 - \$66,946



MEDIUM CHURCH

\$80,889 - \$95,643

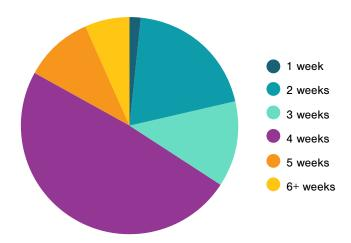


LARGE

\$77,463 - \$129,870

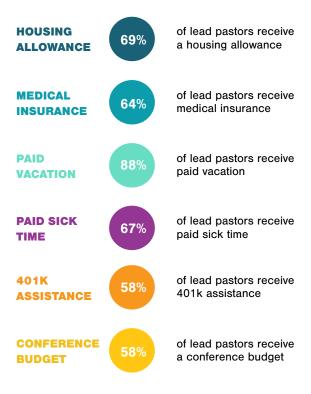
The salary ranges are based on a 95% confidence interval with the following parameters: Small Church: mean = \$63,636, SE = \$3,311, n = 153 Medium Church: mean = \$88,266, SE = \$7,377, n = 61 Large Church: mean = \$103,667 SE = \$26,204, n = 9

WEEKS OF PAID VACATION FOR LEAD PASTORS PER YEAR

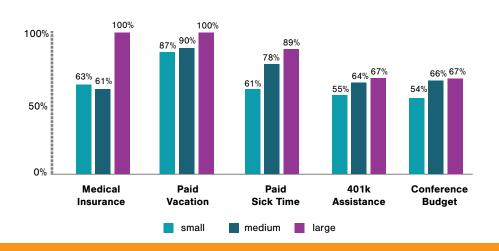


Nearly **50**% of all Lead Pastors receive 4 weeks of vacation per year.

LEAD PASTOR EMPLOYMENT BENEFITS



LEAD PASTOR EMPLOYMENT BENEFITS BY CHURCH SIZE



CAMPUS PASTOR

TOTAL INCOME

(SALARY + HOUSING ALLOWANCE)



SMALL CHURCH

\$46,208 - \$70,076



MEDIUM

\$63,637 - \$91,090

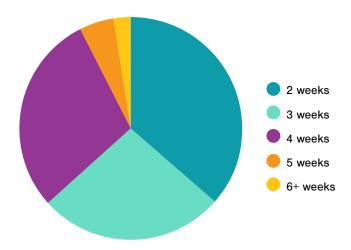


LARGE CHURCH

\$65,279 - \$92,394

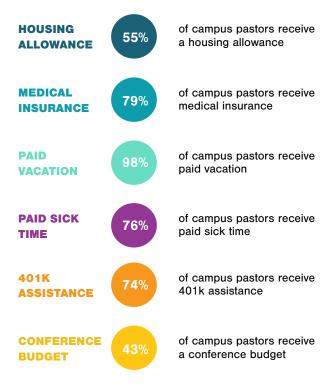
The salary ranges are based on a 95% confidence interval with the following parameters: Small Church: mean = \$58,142, SE = \$11,934, n = 12 Medium Church: mean = \$77,363, SE = \$13,726, n = 19 Large Church: mean = \$78,836 SE = \$13,558, n = 11

WEEKS OF PAID VACATION FOR CAMPUS PASTORS PER YEAR

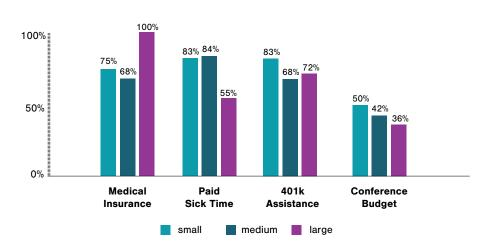


36% of campus pastors receive 2 weeks of vacation

CAMPUS PASTOR EMPLOYMENT BENEFITS



CAMPUS PASTOR EMPLOYMENT BENEFITS BY CHURCH SIZE



ASSOCIATE PASTOR

TOTAL INCOME

(SALARY + HOUSING ALLOWANCE)



SMALL CHURCH

\$51,990 - \$62,071



MEDIUM

\$61,780 - \$71,417

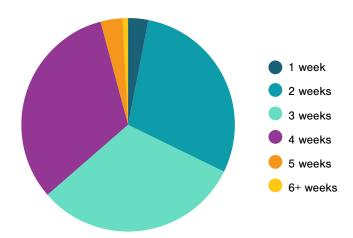


LARGE CHURCH

\$66,553 - \$87,322

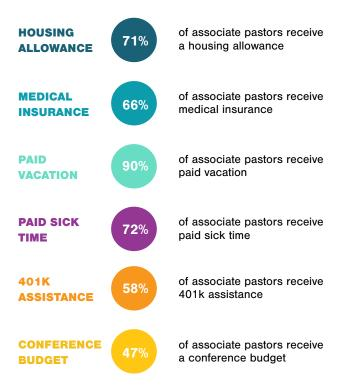
The salary ranges are based on a 95% confidence interval with the following parameters: Small Church: mean = \$57,030, SE = \$5,041, n = 43 Medium Church: mean = \$66,599, SE = \$4,818, n = 92 Large Church: mean = \$76,937 SE = \$10,384, n = 24

WEEKS OF PAID VACATION FOR ASSOCIATE PASTORS PER YEAR

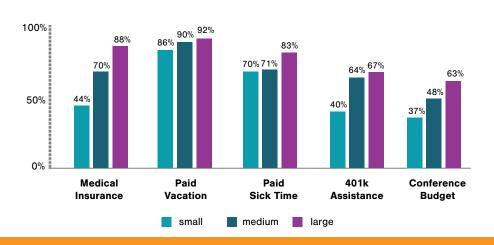


61% of associate pastors receive 3-4 weeks of vacation

ASSOCIATE PASTOR EMPLOYMENT BENEFITS



ASSOCIATE PASTOR EMPLOYMENT BENEFITS BY CHURCH SIZE



CHILDREN'S PASTOR & DIRECTOR

TOTAL INCOME

(SALARY + HOUSING ALLOWANCE)



SMALL CHURCH

\$36,939 - \$44,718



MEDIUM CHURCH

\$46,082 - \$55,032

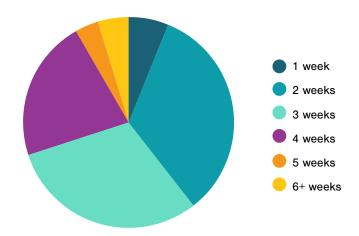


LARGE CHURCH

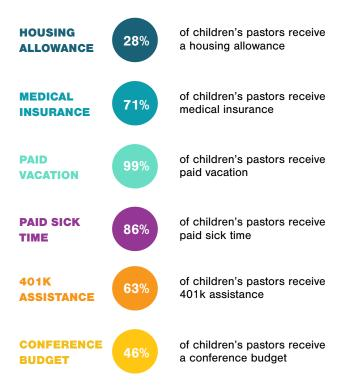
\$56,906 - \$70,651

The salary ranges are based on a 95% confidence interval with the following parameters: Small Church: mean = \$40,829, SE = \$3,889, n = 14 Medium Church: mean = \$50,557, SE = \$4,475, n = 63 Large Church: mean = \$63,778 SE = \$6,873, n = 35

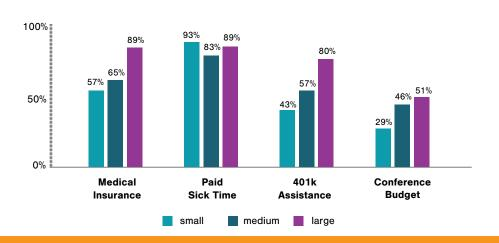
WEEKS OF PAID VACATION FOR CHILDREN'S PASTORS & DIRECTORS PER YEAR



CHILDREN'S PASTORS & DIRECTORS EMPLOYMENT BENEFITS



CHILDREN'S PASTORS & DIRECTORS EMPLOYMENT BENEFITS BY CHURCH SIZE



SMALL GROUPS PASTORS

(INCLUDING FAMILY, MISSIONS, DISCIPLESHIP, AND COLLEGE PASTORS)

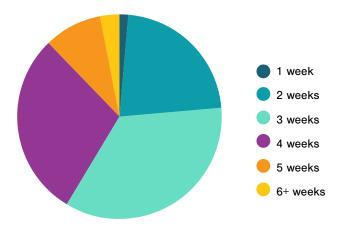
Small Groups, Family, Missions, College and Discipleship pastors in our survey reported similar salaries, housing allowances, and benefits. For this reason, we grouped these roles into one.

TOTAL INCOME (SALARY + HOUSING ALLOWANCE)

	SMALL Church	\$44,791 - \$61,642
†	MEDIUM CHURCH	\$59,456 - \$69,111
	LARGE CHURCH	\$70,224 - \$90,556

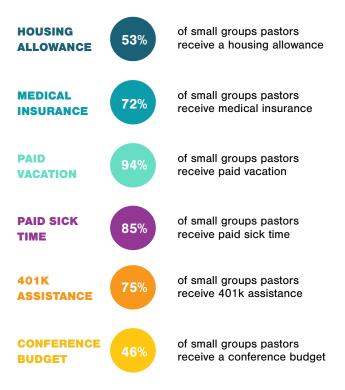
The salary ranges are based on a 95% confidence interval with the following parameters: Small Church: mean = \$53,216, SE = \$8,426, n = 22 Medium Church: mean = \$64,283, SE = \$4,827, n = 69 Large Church: mean = \$80,390 SE = \$10,166, n = 45

WEEKS OF PAID VACATION FOR SMALL GROUPS PASTORS PER YEAR

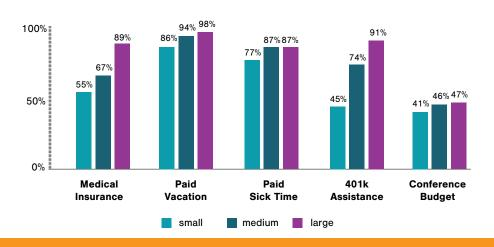


57% of small groups pastors receive 2-3 weeks of vacation per year

SMALL GROUPS PASTOR EMPLOYMENT BENEFITS



SMALL GROUPS PASTOR EMPLOYMENT BENEFITS BY CHURCH SIZE



WORSHIP PASTOR

TOTAL INCOME

(SALARY + HOUSING ALLOWANCE)

SMALL CHURCH

\$41,756 - \$52,305



MEDIUM

\$60,926 - \$72,318

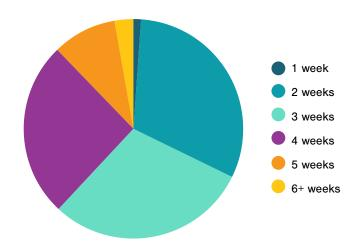


LARGE

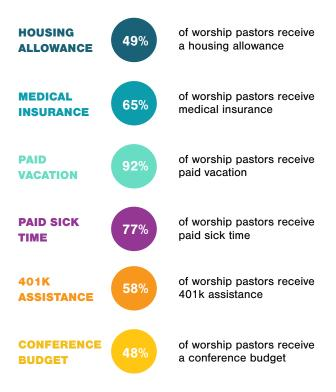
\$76,011 - \$93,795

The salary ranges are based on a 95% confidence interval with the following parameters: Small Church: mean = \$47,031, SE = \$5,274, n = 29 Medium Church: mean = \$66,622, SE = \$5,696, n = 90 Large Church: mean = \$84,903, SE = \$8,892, n = 39

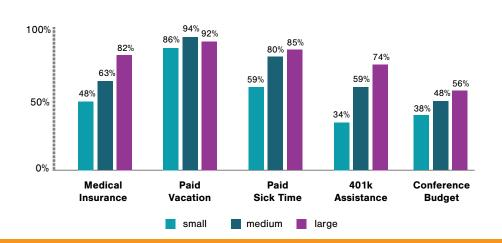
WEEKS OF PAID VACATION FOR WORSHIP PASTORS PER YEAR



WORSHIP PASTOR EMPLOYMENT BENEFITS



WORSHIP PASTOR EMPLOYMENT BENEFITS BY CHURCH SIZE





YOUTH PASTOR

TOTAL INCOME

(SALARY + HOUSING ALLOWANCE)



SMALL CHURCH

\$42,557 - \$53,488



MEDIUM

\$51,915 - \$60,330

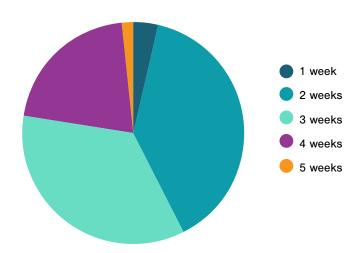


LARGE CHURCH

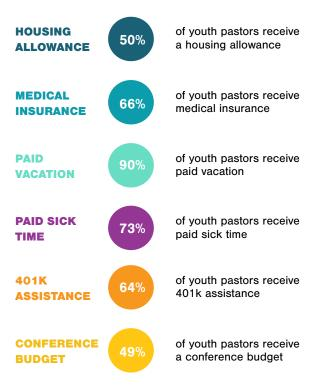
\$52,004 - \$64,892

The salary ranges are based on a 95% confidence interval with the following parameters: Small Church: mean = \$48,022, SE = \$5,465, n = 28 Medium Church: mean = \$56,123, SE = \$4,207, n = 75 Large Church: mean = \$58,488 SE = \$6,444, n = 30

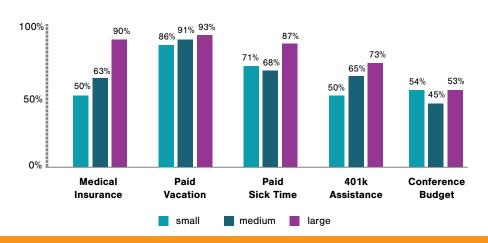
WEEKS OF PAID VACATION FOR YOUTH PASTORS PER YEAR



YOUTH PASTOR EMPLOYMENT BENEFITS



YOUTH PASTOR EMPLOYMENT BENEFITS BY CHURCH SIZE



Youth pastors at large churches were 9x more likely to receive medical insurance than youth pastors at small churches.

ADMINISTRATIVE ASSISTANT

(INCLUDING CHURCH OFFICE STAFF, SECRETARIES, RECEPTIONISTS, ETC.)

TOTAL INCOME

(SALARY + HOUSING ALLOWANCE)

SMALL CHURCH

\$32,300 - \$42,837



MEDIUM

\$35,926 - \$40,989



LARGE CHURCH

\$33,679 - \$50,643

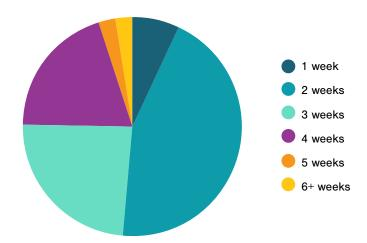
The salary ranges are based on a 95% confidence interval with the following parameters:

Small Church: mean = \$37,568, SE = \$5,269, n = 40 Medium Church: mean = \$38,457,

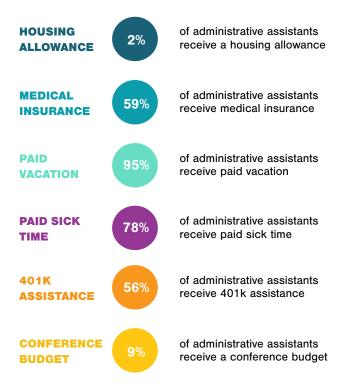
SE = \$2,532, n = 64 Large Church: mean = \$42,161 SE = \$8,482, n = 27

The intervals above show total income for administrative assistants who work full-time. Note that 62% of the administrative assistants who responded to the survey work part-time.

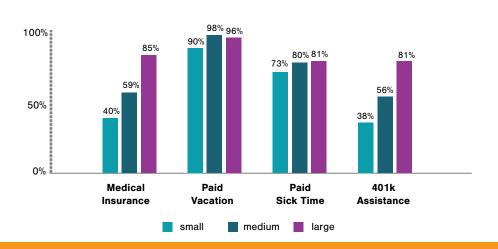
WEEKS OF PAID VACATION FOR ADMINISTRATIVE ASSISTANTS PER YEAR



ADMINISTRATIVE ASSISTANTS EMPLOYMENT BENEFITS



ADMINISTRATIVE ASSISTANTS EMPLOYMENT BENEFITS BY CHURCH SIZE



Admin assistants at large churches were 8x more likely to receive medical insurance and 7x more likely to receive 401k assistance than admin assistants at small churches.

FINANCE DIRECTOR

TOTAL INCOME

(SALARY + HOUSING ALLOWANCE)



SMALL CHURCH

\$30,793 - \$50,323



MEDIUM CHURCH

\$47,550 - \$58,183

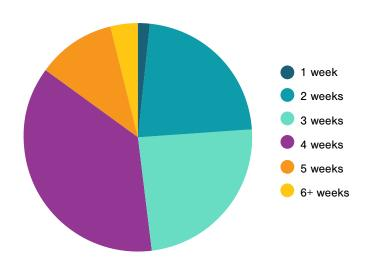


LARGE CHURCH

\$72,505 - \$99,127

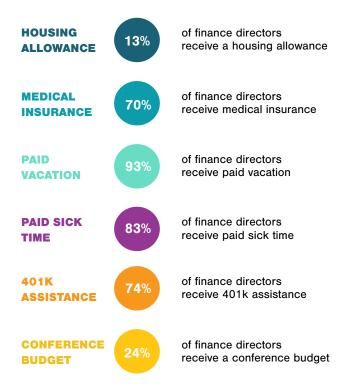
The salary ranges are based on a 95% confidence interval with the following parameters: Small Church: mean = \$40,558, SE = \$9,765, n = 13 Medium Church: mean = \$52,866, SE = \$5,316, n = 25 Large Church: mean = \$85,816, SE = \$13,311, n = 16

WEEKS OF PAID VACATION FOR FINANCE DIRECTORS PER YEAR

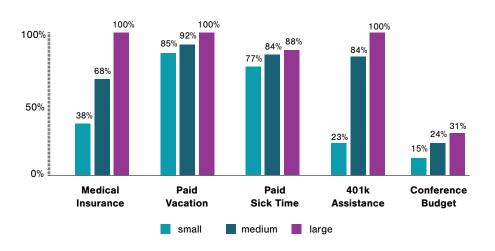


37% of finance directors receive 4 weeks of vacation

FINANCE DIRECTORS EMPLOYMENT BENEFITS



FINANCE DIRECTORS EMPLOYMENT BENEFITS BY CHURCH SIZE



MARKETING/COMMUNICATIONS

TOTAL INCOME

(SALARY + HOUSING ALLOWANCE)



SMALL CHURCH

\$33,188 - \$42,938



MEDIUM

\$42,566 - \$51,760

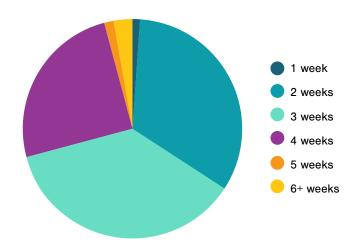


LARGE CHURCH

\$53,257 - \$68,571

The salary ranges are based on a 95% confidence interval with the following parameters: Small Church: mean = \$38,063, SE = \$4,875, n = 9 Medium Church: mean = \$47,163, SE = \$4,597, n = 32 Large Church: mean = \$60,914, SE = \$7,657, n = 36

WEEKS OF PAID VACATION FOR MARKETING/COMMUNICATIONS PER YEAR

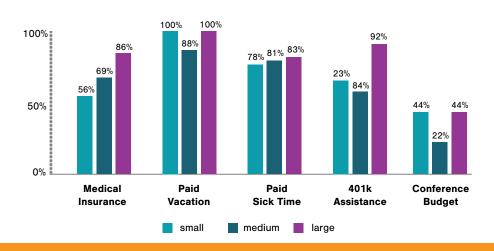


69% of Marketing/Communications employees receive 2-3 weeks of vacation per year.

MARKETING/COMMUNICATIONS EMPLOYMENT BENEFITS



MARKETING/COMMUNICATIONS EMPLOYMENT BENEFITS BY CHURCH SIZE



HOW DO CHURCH SALARIES COMPARE BETWEEN MEN AND WOMEN?





AVERAGE TOTAL INCOME FOR FULL-TIME EMPLOYEES BY







Across all church roles, women in the survey were paid an average of

24% less than men.

Church roles where this difference is most significant are Admin (30% difference), Finance Director (39% difference), and Youth Pastor (35% difference).

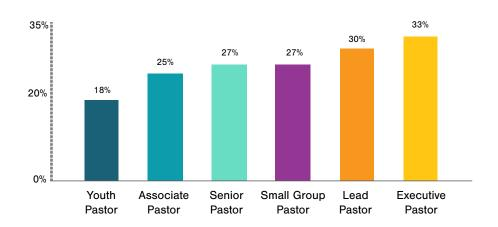


Female Lead pastors in the survey were paid an average of 10% less than their male counterparts.



SABBATICAL REPORT

PERCENTAGE OF PASTORS WHO RECEIVE SABBATICAL, BY CHURCH ROLE



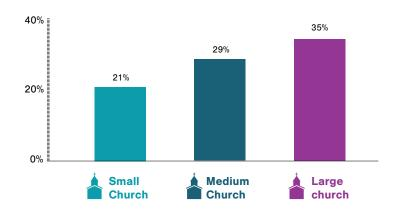
+

Executive pastors and lead pastors are the most likely to receive sabbatical.



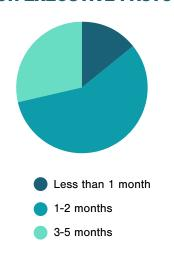
Pastors work an average of 6.58 years before receiving sabbatical.

PERCENTAGE OF PASTORS WHO RECEIVE SABBATICAL, BY CHURCH SIZE



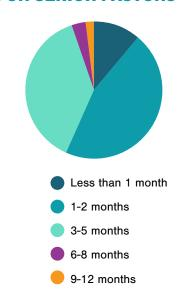
Pastors at large churches were 2x more likely to receive sabbatical than pastors at small churches.

LENGTH OF SABBATICAL FOR EXECUTIVE PASTORS



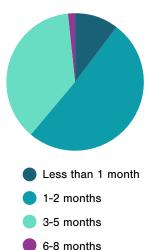
LENGTH OF SABBATICAL

FOR SENIOR PASTORS



LENGTH OF SABBATICAL

FOR LEAD PASTORS



LENGTH OF SABBATICAL

FOR ASSOCIATE PASTORS





Lead pastors at large churches were 5x more likely to receive sabbatical than lead pastors at medium churches and 8x more likely than lead pastors at small churches.



Survey and data analysis performed by The Parable Group. Sponsored by Tithe.ly, the leader in church management tools.